



DAVID STAMM, CFA 16 YEARS AT DANA Senior Vice President, Portfolio Manager



ANN ROBERTS
8 YEARS AT DANA
ESG Analyst,
Portfolio Manager



DUANE ROBERTS, CFA 24 YEARS AT DANA Director of Equities, Portfolio Manager

Dana Investment Advisors was built on the belief that adhering to a defined investment process allows our professionals to focus on the fundamentals of consistent outperformance through security selection.

ABOUT DANA EPIPHANY SMALL CAP EQUITY FUND

INVESTMENT OBJECTIVE

Long-term growth of capital, met through exposure to small-cap stocks deemed by the Adviser to be responsible investments, while mitigating volatility through a disciplined, risk-controlled, relative value investment process.

FUNDAMENTAL RESEARCH

Small capitalization stocks that meet certain faith-based criteria and financial metrics deemed by the Adviser. Using an approach of quantitative modeling and fundamental research employed by Dana Investment Advisors in institutional products since 1999, the advisor selects securities for the portfolio to generate alpha over the long-term.

STRATEGIC FOCUS

The Epiphany Small Cap Equity Fund holds a diversified portfolio of approximately 60 to 65 U.S. small cap stocks. Risk controls are implemented throughout the portfolio construction process, and we look to add value with disciplined fundamental stock selection. The Fund includes a blend of characteristics designed to perform well in up, down, growth, or value markets.

FUND INFORMATION as of 03/31/24

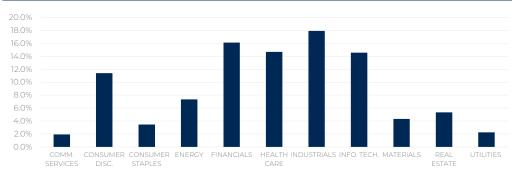
	SYMBOL		DSCIX
	INCEPTION DATE		11/2/15
	BENCHMARK	Morningstar L	JS Small Core Index
	TOTAL FUND AUM		\$29.5 MM
	TOTAL FIRM AUM		\$6.4 BN
	MIN. INVESTMENT		\$5,000
	NET EXPENSE RAT	10	0.95%
	GROSS EXPENSE	RATIO	1.52%
	NUMBER OF HOLE	DINGS	60 - 65
	TARGET CASH POS	SITION	0 - 1%
	INDIVIDUAL SECU	RITY LIMIT	< 4%
	SECTOR LIMITS		SECTOR NEUTRAL

PORTFOLIO STATISTICS as of 03/31/24

NUMBER OF HOLDINGS	62
% ASSETS IN TOP 10	20.41
PRICE/EARNINGS (NTM)	20.11
PRICE/CASH FLOW	15.03
HIST. 3YR SALES GROWTH	19.89
RETURN ON EQUITY (ROE)	17.58
ACTIVE SHARE	93.21
TRACKING ERROR	5.34
STANDARD DEVIATION	21.25
BETA	0.97
UP MARKET CAPTURE RATIO	94.20
DOWN MARKET CAPTURE RATIO	98.27

Data source: Morningstar Direct; The Adviser has contractually agreed to waive its management fee and/or reimburse certain operating expenses through 2/28/2025, so that Total Annual Operating Expenses does not exceed 0.95% for the Small Cap Fund. Time period for statistical calculations is from fund inception to 03/31/24.

SECTOR ALLOCATION as of 03/31/24, subject to change



■ Dana Epiphany Small Cap Equity Fund

When a sector falls below 1%, it may be eliminated. Excludes cash.

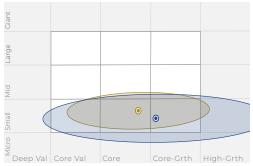


ANNUALIZED RETURNS as of 03/31/24

	TICKER	QTD	YTD	1 Year	3 Years	5 Years	Since Inception
Dana Epiphany Small Cap Equity Fund	DSCIX	6.61%	6.61%	20.63%	4.24%	9.65%	6.98%
Morningstar US Small Core Index		7.13%	7.13%	22.08%	5.54%	10.11%	9.38%
Russell 2000 Index		5.18%	5.18%	19.71%	-0.10%	8.10%	8.61%

The performance of the Fund quoted is past performance and does not guarantee future results. The investmen't return and principal value of an investment in the Fund will fluctuate so that an investor's shares, when redeemed, may be worth more or less then original cost. Current performance of the Fund may be lower or higher than the performance quoted. Performance data as of the most recent month may be obtained by calling 1-855-280-9648.

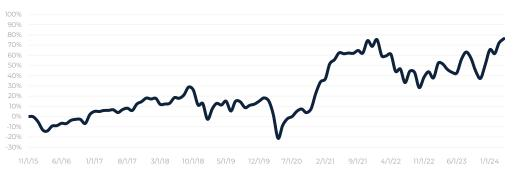
HOLDINGS-BASED STYLE as of 03/31/24



Dana Epiphany Small Cap Equity Fund

Morningstar US Small Core Index

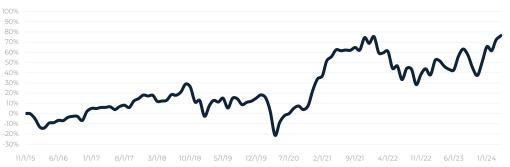
INVESTMENT GROWTH SINCE INCEPTION as of 03/31/24



TOP HOLDINGS as of 03/31/24, subject to change

ATKORE INC.	2.14%
INSTALLED BUILDING PRODUCTS INC.	2.10%
GMS INC.	2.09%
BOOT BARN HOLDINGS INC.	2.07%
APPLIED INDUSTRIAL TECHNOLOGIES	2.04%
CLEAN HARBORS INC.	2.02%
ADVANCED DRAINAGE SYSTEMS INC.	2.02%
ENERSYS INC	1.98%
AXSOME THERAPEUTICS INC	1.98%
LANTHEUS HOLDINGS	1.96%

Current and future portfolio holdings are subject to risk.



REASONS TO INVEST WITH DANA

FOCUS ON SECURITY SELECTION

Dana Epiphany Small Cap Equity Fund

Using an approach of quantitative modeling and fundamental research employed by Dana Investment Advisors in institutional products since 1999, the advisor selects securities designed to generate alpha over the long term.

REPEATABLE INVESTMENT PROCESS

The investment process seeks to mitigate volatility utilizing several strategies including, but not limited to: sector-neutral weighting, equally weighted positions within sectors, and a maximum position size of 4%.

FIRM PEDIGREE AND HISTORY

Dana Investment Advisors was founded in 1980, is employee-owned, and manages \$8.0 billion as of 03/31/24. The firm has never wavered from our goal of providing above market returns while reducing volatility for our clients.



17841595-UFD-01/31/2024

Standard Deviation measures the fluctuation of a portfolio's historical returns around an average. The higher the portfolio's standard deviation, the higher its historical volatility (variability of returns). Standard Deviation was calculated using monthly data. Alpha is a measure of performance on a risk-adjusted basis. Beta measures the Fund's sensitivity to market movements. Tracking Error is a measure of the volatility of excess returns relative to a benchmark. Active Share represents the proportion of portfolio holdings that differ from those in the benchmark index. Price/Earnings is the price of a stock divided by its earnings per share. Price/Cash Flow is the price of a stock divided by its cash flow per share. Historical 3 Year Sales growth is an annualized sales growth rate over the prior three years. Return on Equity ('ROE') is a percentage a company earns on its shareholders' equity. Up market capture ratio is a measure of the manager's performance in up markets relative to the market itself. Down market capture ratio is a measure of the manager's performance in down markets relative to the market itself.

There is no guarantee that this or any investment strategy will succeed; past performance is not an indicator of future performance; and investment results may vary. Mutual funds involve risk, including possible loss of principal. Small cap investing involves greater risk not associated with investing in more established companies, such as greater price volatility, business risk, less liquidity, and increased competitive threat. The Russell 2000 Index is an index that measures the performance of the smallest 2000 compa nies in the Russell 3000 Index. Individuals cannot invest directly in an index.

Before investing you should carefully consider the investment objectives, risks, charges and expenses of the Dana Funds. This and other important information about the Fund is contained in the prospectus, which can be obtained at www.DanaFunds.com or by calling 855-280-9648. The prospectus should be read carefully before investing.

The Dana Funds are distributed by Ultimus Fund Distributors, LLC member FINRA. Dana Investments Advisors is not affiliated with Ultimus Fund Distributors, LLC.

The universe of acceptable investments for the Fund may be limited as compared to other funds due to the Fund's faith-based investment screening. Because the Fund does not invest in companies that do not meet its faith-based criteria, and the Fund may sell portfolio companies that subsequently violate its screens, the Fund may be riskier than other mutual funds that invest in a broader array of securities.